

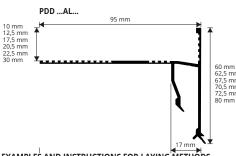
Petronas Towers, César Pelli, KUALA LUMPUR (Malaysia), 1996

EMBOSSED COLOURS

PROTERRACE **DOUBLE DRIP**

VARNISHED ALUMINIUM

PROTERRACE DOUBLE DRIP is an edging profile in varnished aluminium, designed to protect the edges of the tiles on terraces and balconies and to allow the downflow of water. The profile is provided with a flange that ensures the right fixing and an adhesive stripe, which protect the outflow holes to be closed by silicone. The double drip allows the drainage water to flow out in case of application with PRODESO DRAIN draining membrane. To reach a right connection between profile and the waterproofing system it's needed to use PROBAND 150 with PROBAND KOLL/AB. The product is also available on request with a SPECIAL SEASIDE PRE-TREATMENT which increases its resistance to corrosion when installed at sea front environments.







EXAMPLES AND INSTRUCTIONS FOR LAYING METHODS

PRODESO DRAIN	PROBAND FIX
	l l
61 6 197 6 3	
	3
1. Choose PROTERRACE DOU	JBLE DRIP according to the tile

thickness and desired colour. 2. Fix the external corners

bar length 2,7 lm - pack. 5 Pcs - 13,5 lm

	Article	H mm	€/lm	€/Pc	
0	PDD 10AL	10	40,25	108,68	
0	PDD 125AL	12,5	41,67	112,51	
0	PDD 175AL	17,5	44,65	120,56	
0	PDD 205AL	20,5	45,98	124,15	
0	PDD 225AL	22,5	47,41	128,01	
0	PDD 30AL	30	51,82	139,91	

Available in the colours: BF - GF - A - TF (EF - C - B - G - E - T on demand). The code of the selected colour must be added to the article code. E.g.: PDD 175AL... (white) PDD 175ALBF.

EXTERNAL CORNERS - pack. 10 Pcs

· ·			
Article	H mm	€/Pc	€/Pack
AEPDD 10AL/10	10	52,92	529,20
AEPDD 125AL/10	12,5	53,48	534,80
AEPDD 175AL/10	17,5	55,13	551,30
AEPDD 205AL/10	20,5	55,68	556,80
AEPDD 225AL/10	22,5	56,23	562,30
AEPDD 30AL/10	30	58,43	584,30

JOINTS - pack. 10 Pcs to the screed (at least 1 cm from it) with nails. **3.** Fix the draining adhesive stripe in polyurethane on the vertical side of the profile. **4.** Cut the PROTERRACE DOUBLE

to the screed (at least 1 cm from it) with halls. 3. Fix the		·			
draining adhesive stripe in polyurethane on the vertical		Article	H mm	€/Pc	€/Pack
side of the profile. 4. Cut the PROTERRACE DOUBLE	②	GINPDD 10AL	10	11,30	113,00
DRIP at desired length joining it to the corners using the linking elements and fix it with nails to the substrate	Q	GINPDD 125AL	12,5	11,85	118,50
linking elements and fix it with nails to the substrate. 5. Lay the desired waterproofing system. 6. Lay the tiles	⊙	GINPDD 175AL	17,5	13,50	135,00
leaving at 5 mm between the tile and the profile. 7. Seal	2	GINPDD 205AL	20,5	14,06	140,60
the space between tile and profile with PROBAND FIX (P.186)	2	GINPDD 225AL	22,5	14,33	143,30
(1.1.00).	•	GIPDD 30AL	30	15,99	159,90
(P.186).	0	GINPDD 225AL GIPDD 30AL		,	

INTERNAL CORNERS - pack. 10 Pcs


_	Article	H mm	€/Pc	€/Pack
⊙	AIPDD 10AL/10	10	55,13	551,30
\odot	AIPDD 125AL/10	12,5	55,68	556,80
	AIPDD 175AL/10	17,5	57,33	573,30
9	AIPDD 205AL/10	20,5	57,89	578,90
	AIPDD 225AL/10	22,5	58,43	584,30
③	AIPDD 30AL/10	30	60,64	606,40

HOW TO REQUEST SEASIDE TREATMENT

When placing your order please add S to the article's number Example: PDD 175ALGF (seaside) = PDD 175ALGFS price for seaside treatment +50% on the gross price.



GINPDD ...AL..



AEPDD ...



COLOURS ON DEMAND

11.7				E IVI B C	DSSED		SEMIG	LUSSI	
					抗性神经				
BF - White (9010)	GF - Grey (7038)	A - Anthracite grey (no RAL)	TF - Dark brown (8019)	EF - Beige (1019)	C - Corten	B - White (9010)	G - Grey (7038)	E - Beige (1019)	T - Dark brown (8019)





PROTERRACE DRAIN DRIP is an edging profile in varnished aluminium, designed to protect the edges of the tiles on terraces and balconies and to allow the downflow of water. The profile is provided with a flange that ensures the right fixing and an adhesive stripe, which protect the outflow holes to be closed by silicone. To reach a right connection between profile and the waterproofing system it's needed to use PROBAND 150 with PROBAND KOLL/AB. The product is also available on request with a SPECIAL SEASIDE PRE-TREATMENT which increases its resistance to corrosion when installed at sea front environments.

PROTERRACE DRAIN DRIP

PFDPP ... AL...

10/12 5/20

VARNISHED/COATED ALUMINIUM While stocks last.

guard

EXAMPLES AND INSTRUCTIONS FOR LAYING METHODS PROBAND FIX

1. Choose PROTERRACE DRAIN DRIP according to the tile

thickness and desired colour. **2.** Fix the external corners to the screed (at least 1 cm from it) with nails. **3.** Fix the

draining adhesive stripe in polyurethane on the vertical side of the profile. **4.** Cut the PROTERRACE DRAIN FDP at desired length joining it to the corners using the linking elements and fix it with nails to the substrate.

5. Lay the desired waterproofing system. **6.** Lay the tiles leaving at 5 mm between the tile and the profile. **7.** Seal the space between tile and profile with PROBAND FIX



VARNISHED/COATED ALUMINIUM bar length **2,7 lm** - pack. **5 Pcs** - **13,5 lm**

Article	H mm	€/lm	€/Pc
PFDPP 10AL	10	36,51	98,58
PFDPP 125AL	12,5	37,80	102,06
PFDPP 20AL	20	41,71	112,62
PFDPP 20AL	20	41,71	112,62

Available in the colours: BF - GF - A - TF (EF - C - B - G - E - T on demand). The code of the selected colour must be added to the article code. E.g.: PFDPP 10 AL... (white) PFDPP 10 ALBF.

END CAPS - Pack. 2 PCS

	Article	€/Pc	€/pack
Э	TPFDPP AL/2	6,27	12,54





JOINTS - pack. 1 upper + 1 lower

EMBOSSED COLOURS

2020 All rights reserved by Progress Profiles, Putnited in Italy

	Article	€/Pack
	GINFDPP 10AL/1	9,87
	GINFDPP 125AL/1	10,38
3	GINFDPP 20AL/1	11,92




A - Anthracite grey (no RAL) **TF** - Dark brown**(8019)**




EXTERNAL CORNERS - pack. 10 Pcs

	Article	€/Pc	€/pack
	AEPFDPP 10AL/10	46,16	461,60
	AEPFDPP 125AL/10	46,68	466,80
Э	AEPFDPP 20AL/10	50,97	509,70



INTERNAL CORNERS - pack. 10 Pcs

	Article	€/Pc	€/pack	
	AIPFDPP 10AL/10	50,80	508,00	
	AIPFDPP 125AL/10	51,45	514,50	
Э	AIPFDPP 20AL/10	56,06	560,60	



HOW TO REQUEST SEASIDE TREATMENT

When placing your order please add S to the article's number Example: PFDPP 10ALGF (seaside) = **PFDPP 10ALGFS price for seaside treatment +50% on the gross price.**

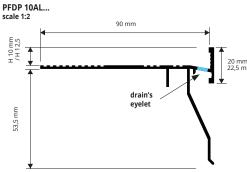
COLOURS ON DEMAND

EMBC	SSED		SEMIG	LOSSY	
EF - Beige (1019)	C - Corten	B - White (9010)	G - Grey (7038)	E - Beige (1019)	T - Dark brown (8019)

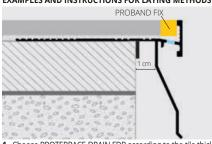


VARNISHED/COATED ALUMINIUM

PROTERRACE DRAIN FDP is an edging profile in varnished aluminium designed to protect the edges of the tiles laid on terraces and balconies and to allow a correct water discharge. The profile is equipped with a punched flange that ensures its fixing to the support. The profile is also provided with holes that allow the discharge of the water filtered between the profile and tiles. To reach a right connection between profile and the waterproofing system it's needed to use PROBAND 150 with PROBAND KOLL/AB. The product is also available on request with a SPECIAL SEASIDE PRE-TREATMENT which increases its resistance to corrosion when installed at sea front



EXAMPLES AND INSTRUCTIONS FOR LAYING METHODS



1. Choose PROTERRACE DRAIN FDP according to the tile thickness and desired colour. 2. Fix the external corners to the screed with nails taking care to separate them at least 1 cm from it. 3. Cut "PROTERRACE DRAIN FDP" to the desired length. Lay the profile and fix it with nails. Connect it with the corners using the junctions. 4. Apply the desired waterproofing system. 5. Lay the tiles, leaving about 5 mm between tiles and profile. 6. Seal the space between tiles and profile with PROBAND FIX (P.186).

HOW TO REQUEST SEASIDE TREATMENT

When placing your order please add S to the article's number Example: PFDP 10ALGF (seaside) = **PFDP 10ALGFS** price for seaside treatment +50% on the gross price.



VARNISHED/COATED ALUMINIUM

bar length 2,7 lm - pack. 5 Pcs - 13,5 lm


Article	H mm	€/lm	€/Pc
PFDP 10AL	10	33,31	89,94
PFDP 125AL	12,5	33,82	91,31

Available in the colours: BF - GF - A - TF (EF - C - B - G - T - E on demand) The code of the selected colour must be added to the article code. E.g.: PFDP 10 AL... (white) PFDP 10 ALB.

EMBOSSED COLOURS

BF - White (9010)	GF - Grey (7038)	A - Anthracite grey (no RAL)	TF - Dark brown (8019)

COLOURS ON DEMAND



SEMIGLOSSY			
B - White (9010)	G - Grey (7038)	E - Beige (1019)	T - Dark brown(8019)



EXTERNAL CORNERS - pack. 10 Pcs

Article	€/Pc	€/Pack.
AEPFDP 10AL/10	42,04	420,40
AEPFDP 125AL/10	42,43	424,30


INTERNAL CORNERS - pack. 10 Pcs

Article	€/Pc	€/Pack.
AIPFDP 10AL/10	46,29	462,90
AIPFDP 125AL/10	46,68	466,80

JOINTS - pack. 1 Pc upper + 1 Pc lower

Article	H mm	€/Pack.
GINFDPAL/1	10/125	7,71

Choose the desired height and finish. E.g.: 10 mm joint with finish A - GINFDP 10ALA/10



GINFDP 10/125AL .../1

1 2101

AEPFDP 10/125AL..

AIPFDP 10/125AL..






PROTERRACE ECO DRIP is an edging profile in aluminium designed to protect the front of the screed from water penetration and the edges of the tiles laid on terraces and balconies. The profile is equipped with a punched flange that ensures its fixing to the support. The front the profile is equipped with a double drip to improve the push away of water from the wall. To reach a right connection between profile and the waterproofing system it's needed to use **PROBAND** 150 with **PROBAND** KOLL/AB. The product is also available on request in **BENDABLE VERSION** and with a **SPECIAL SEASIDE PRE-TREATMENT** which increases its resistance to corrosion when installed at sea front environments.

PROTERRACE ECO DRIP

VARNISHED/COATED ALUMINIUM



VARNISHED/COATED ALUMINIUM bar length 2,7 lm - pack. 20 Pcs - 54 lm

Sand	commercial services	
2	The state of the s	
		11.1

€/Pc

22.20

22.82

AEEDP 10/125ALGF

<u>L 145 mm</u>

€/Pack

222.00

228,20

EXTERNAL CORNER - pack 10 Pc Article

AEEDP 10AL.../10

AEEDP 125AL.../10

GINEDP 10/125ALGF

PTEDP	75 mm		
10 / 12,5 mm			38 / 40 mm
	d g	Irip guard — •	•

EXAMPLES AND INSTRUCTIONS FOR LAYING METHODS



1. Choose "PROTERRACE ECO DRIP" according to the tile thickness.
2. Cut "PROTERRACE ECO DRIP" to the desired length and fix it to the support with nails. 3. Apply the desired waterproofing system, sealing the joint between profile and waterproofing. 4. Lay the tiles, leaving about 5 mm between tiles and profile. 5. Seal the space between tiles and profile using PROBAND FIX (P.186). PROFILE BENDING: 1) Cut the anchoring flange into sections and engrave the metal close to the vertical side 2) bend the profile with the help of a termolate:

HOW TO REQUEST SEASIDE TREATMENT

When placing your order please add S to the article's number Example: PTEDP 10ALGF (seaside) = **PTEDP 10ALGFS** price for seaside treatment +50% on the gross price.

244	anna	
200	innumary)	
	. 4	
		* 44

	Article	H mm	€/lm	€/Pc
•	PTEDP 10AL	10	15,97	43,12
Ō	PTEDP 125AL	12,5	17,24	46,55

Available in the colours: BF - GF - A - TF (EF - C - B - G - E - T on demand) The code of the selected colour must be added to the article code E.g.: PTEDP 10AL... (gray) PTEDP 10GFAL.


JOINTS - pack. 2 / 10 Pcs

	Article	€/pack. 2Pcs	€/pack. 10Pcs
\odot	GINEDP 10AL /	15,48	70,36
3	GINEDP 125AL/	16,59	75,43

EMBOSSED COLOURS

BF - White (9010)	GF - Grey (7038)	A - Anthracite grey (no RAL)	TF - Dark brown (8019)

COLOURS ON DEMAND SEMIGLOSSY E - Beige (1019) T - Dark brown(8019) G - Grey (7038)



PROSIDE WALK is a perimeter profile in varnished aluminium, available in grey and anthracite colour. It is designed to protect the edges of the tiles and the screed on pavements. The profile is equipped with a punched flange that ensures its fixing to the support. The flange is also provided with small holes that allow the momentary fixing of the profile with nails. To reach a right connection between profile and the waterproofing system it's needed to use PROBAND 150 with PROBAND KOLL/AB. The product is also available on request in BENDABLE VERSION and with a SPECIAL SEASIDE

VARNISHED/COATED ALUMINIUM

PRE-TREATMENT which increases its resistance to corrosion when installed at sea front environments

VARNISHED EMBOSSED ALUMINIUM

bar length 2,7 lm - pack. 20 Pcs - 54 lm

Article	h mm	H mm	L	€/lm	€/Pc
PSDWK 10AL	10	45	80	21,22	57,29
PSDWK 125AL	12,5	45	80	21,56	58,21
PSDWK 15AL	15	45	80	21,87	59,05
PSDWK 20AL	20	45	80	23,14	62,48

EMBOSSED COLOURS



EMBOSSED COLOURS ON DEMAND





EXTERNAL CORNERS - pack. 10 Pcs

Article	h mm	H mm	L	€/Pc	€/Pack.
AEPSDWK 10AL/10	10	45	80	22,86	228,60
AEPSDWK 125AL/10	12,5	45	80	23,51	235,10
AEPSDWK 15AL/10	15	45	80	24,82	248,20
AEPSDWK 20AL/10	20	45	80	26,69	266,90

JOINTS - pack. 10 Pcs

Article	H mm	€/Pc	€/Pack.
GINSDWKAL/10	10/125/15/20	6,53	65,30

Choose the desired height and finish E.g .: 10 mm joint with finish A - GINSDWK 10ALA/10

AEPSDWK external corner (welded)



h 10 mm / H 45 mm

PSDWK 10AL / 125AL / 15AL / 20AL

PROSIDE WALK

EXAMPLES AND INSTRUCTIONS FOR LAYING METHODS



1. Choose PROSIDE WALK according to the tile thickness and desired colour. 2. Waterproof with PROBAND 150 and PROBAND KOLL the front of the screed. 3. Fix the external corners with nails. 4. Cut PROSIDE WALK to the desired length and fix it with nails; connect it with the corners using the junction element. 5. Lay the tiles, leaving about 5 mm between tiles and profile. 6. Seal the space between tiles and profile with PROBAND FIX (P.186). PROFILE BENDING: 1) Cut the anchoring flagge into sections and pagrage the metal close to the vertical side. flange into sections and engrave the metal close to the vertical side 2) bend the profile with the help of a template;

HOW TO REQUEST SEASIDE TREATMENT

When placing your order please add S to the article's number Example: PSDWK 10ALGF (seaside) = **PSDWK 10ALGFS** price for seaside treatment +50% on the gross price.

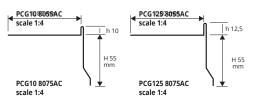


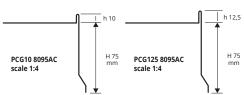
PROTERRACE PCG


POLISHED STAINLESS STEEL AISI 304/1.4301-V2A

PROTERRACE PCG is an edging profile in polished stainless steel INOX AISI 304/1.4301-V2A designed to protect the edges of the tiles laid on terraces and balconies and to allow a correct water discharge. The profile is equipped with a punched flange that ensures its fixing to the support. The flange is also provided with small holes that allow the momentary fixing of the profile with nails. The availability of special pieces such as external corners and junctions make PROTERRACE PCG a much sought after and easy to lay profile.

The product is also available on request in **BENDABLÉ VERSION**











POLISHED STAINLESS STEEL AISI 304/1.4301-V2A with protective film bar length 2,7 lm - pack. 5 Pcs - 13,5 lm (H 55 mm - 18.9 lm)

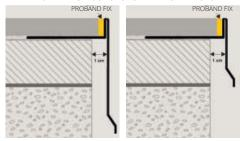
but length 2,7 mm pack. 5 1 c3 13,5 mm (11 33 mm)				
Article	hxHxLmm	€/lm	€/Pc	
PCG10 8055AC	10 x 55 x 80	34,43	92,96	
PCG10 8075AC	10 x 75 x 80	38,19	103,11	
PCG10 8095AC	10 x 95 x 80	42,78	115,51	
PCG125 8055AC	12,5 x 55 x 80	34,74	93,80	
PCG125 8075AC	12,5 x 75 x 80	38,58	104,17	
PCG125 8095AC	12,5 x 95 x 80	42,92	115,88	

EXTERNAL CORNERS - pack. 10 Pcs

Article	€/Pc	€/Pack.
AEPG10 55AC/75AC/95AC/10	57,50	575,00
AEPG125 55AC/75AC/95AC/10	57,50	575,00

* Corners and joints of the on demand profiles are also on demand

EXAMPLES AND INSTRUCTIONS FOR LAYING METHODS



1. Choose "PROTERRACE PCG" according to the tile thickness. 2. Fix the external corners to the screed with nails taking care to separate them at least 1 cm from it. 3. Cut "PROTERRACE PCG" to the desired length. Lay the profile and fix it with nails. Connect it with the corners using the junctions. 4. Apply the desired waterproofing system. 5. Lay the tiles, leaving about 5 mm between tiles and profile. 6. Seal the space between tiles and profile with PROBAND FIX (P.186).

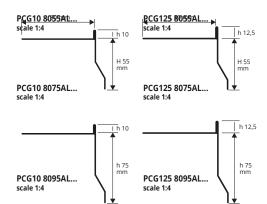
PROFILE BENDING: 1) Cut the anchoring flange into sections and engrave the metal close to the vertical side **2)** bend the profile with the help of a template;

JOINTS - pack. 10 Pcs		
Article	€/Pc	€/Pack.
GING10 55AC/75AC/95AC/10	7,35	73,50
GING125 55AC/75AC/95AC/10	7,35	73,50

PROTERRACE PCG

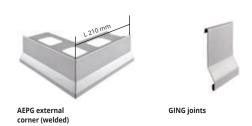
VARNISHED/COATED ALUMINIUM

PROTERRACE PCG is an edging profile designed to protect the edges of the tiles laid on terraces and balconies and to allow a correct water discharge. The profile is equipped with a punched flange that ensures its fixing to the support and which is also provided with small holes that allow the momentary fixing of the profile with nails. The availability of special pieces such as external corners and junctions make **PROTERRACE PCG** a much sought after and easy to lay profile.To reach a right connection between profile and the waterproofing system it's needed to use **PROBAND 150** with **PROBAND KOLL/AB**. The product is also available on request with a **SPECIAL SEASIDE PRE-TREATMENT** which increases its resistance to corrosion when installed at sea front environments. The product is also available on request in **BENDABLE VERSION**



HOW TO REQUEST SEASIDE TREATMENT

When placing your order please add S to the article's number Example: PCG10 8055ALGF (seaside) = PCG10 8055ALGFS price for seaside treatment +50% on the gross price.





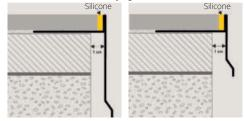
VARNISHED/COATED ALUMINIUM

bar length 2,7 lm - pack. 5 Pcs - 13,5 lm (H 55 mm - 18,9 lm)

		- , -	,	
Article	hxHxLmm	€/lm	€/Pc	
PCG10 8055AL	10 x 55 x 80	23,00	62,10	
PCG10 8055ALG	10 x 55 x 80	23,00	62,10	*
PCG10 8075AL	10 x 75 x 80	26,16	70,63	
PCG10 8075ALG	10 x 75 x 80	26,16	70,63	*
PCG10 8095AL	10 x 95 x 80	29,91	80,76	
PCG10 8095ALG	10 x 95 x 80	29,91	80,76	*
PCG125 8055AL	12,5 x 55 x 80	23,00	62,10	
PCG125 8075AL	12,5 x 75 x 80	26,16	70,63	
PCG125 8095AL	12,5 x 95 x 80	29,91	80,76	

Available in the colours: BF - GF - A - TF (EF - C - B - G - T - E on demand). The code of the selected colour must be added to the article code. E.g.: PCG10 8055AL... (white) PCG10 8055ALB.

EXEMPLES OF LAYING (for laying instructions, see above)



EMBOSSED COLOURS

BF - White	GF - Grey	A - Anthracite grey	TF - Dark
(9010)	(7038)	(no RAL)	brown(8019)

COLOURS ON DEMAND



B - White (9010)	G - Grey (7038)	E - Beige (1019)	T - Dark brown(8019)	

EXTERNAL CORNERS - pack. 10 Pcs

Article	€/Pc	€/Pack.
AEPG10 55AL/75AL/95AL/10	32,60	326,00
AEPG125 55AL/75AL/95AL/10	32,60	326,00

JOINTS - pack. 10 Pcs

Article	€/Pc	€/Pack.
GING10 55AL/75AL/95AL	/10 6,44	64,40
GING125 55AL/75AL/95AL	/10 6,44	64,40

The code of the selected colour must be added to the article code. E.g.: AEPG10 55AL... (white) AEPG10 55ALB.

* Corners and joints of the on demand profiles are also on demand



* = Production on demand with minimum quantity of 100 pcs. Production delay 4/5 weeks. Price to be agreed

PROTERRACE PC is a perimeter profile in polished stainless steel inox aisi 304/1.4301-V2A designed to protect the screed on terraces and balconies and to allow a correct water discharge. The profile is equipped with a punched flange that ensures its fixing to the support. The flange is also provided with small holes that allow the momentary fixing of the profile with nails. To reach a right connection between profile and the waterproofing system it's needed to use PROBAND 150 with PROBAND KOLL/AB. The product is also available on request in BENDABLE VERSION.

PROTERRACE PC

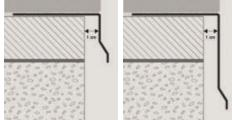
POLISHED STAINLESS STEEL AISI 304/1.4301-V2A



POLISHED STAINLESS STEEL AISI 304/1.4301-V2A with protective film bar length 2,7 lm - pack. 7 Pcs - 18,9 lm (H 75 mm - 13,5 lm - H 95 mm - 5,4 lm)

Article	L x H mm	€/lm	€/Pc
PC 8055AC	80 x 55	32,52	87,80

EXAMPLES AND INSTRUCTIONS FOR LAYING METHODS



1. Choose "PROTERRACE PC" according to the desired height. 2. Fix the external corners to the screed with nails taking care to separate them at least 1 cm from it. 3. Cut "PROTERRACE PC" to the desired length. Lay the profile and fix it with nails. Connect it with the corners using the junctions. 4. Apply the desired waterproofing system. 5. Lay the tiles. PROFILE BENDING: 1) Cut the anchoring flange into sections and engrave the metal close to the vertical side 2) bend the profile with the help of a template;

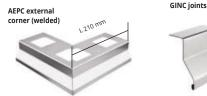
€/Pc

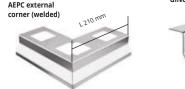
8,05

€/Pack.

80,50

scale 1:2 L 80 mm H 55





EXTERNAL CORNERS - pack. 10 Pcs

Article	€/Pc	€/Pack.
AEPC 55AC 10	57,32	573,20

* Corners and joints of the on demand profiles are also on demand

PROTERRACE PC is a perimeter profile in varnished aluminium designed to protect the screed on terraces and balconies and to allow a correct water discharge. The profile is equipped with a punched flange that ensures its fixing to the support. The flange is also provided with small holes that allow the momentary fixing of the profile with nails. To reach a right connection between profile and the waterproofing system it's needed to use **PROBAND 150** with **PROBAND KOLL/AB**. The product is also available on request with a **SPECIAL SEASIDE PRE-**TREATMENT which increases its resistance to corrosion when installed at sea front environments. The product is also available on request in **BENDABLE VERSION**.

JOINTS - pack. 10 Pcs

GINC 55AC 10

Article

PROTERRACE PC

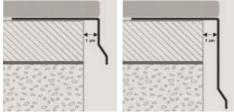


VARNISHED/COATED ALUMINIUM - bar length 2,7 lm pack. 7 Pcs - 18,9 lm (H 75 mm - 13,5 lm - H 95 mm - 5,4 lm)

pacia : 1 45 10/5 1111 (11 15 1			,,	
Article	L x H mm	€/lm	€/Pc	
PC 8055AL	80 x 55	21,53	58,13	*

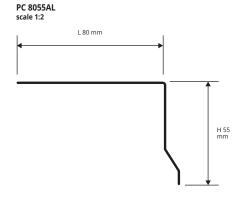
The code of the selected colour must be added to the article code E.g.: PC 8055AL... (white) PC 8055ALB

EXAMPLES AND INSTRUCTIONS FOR LAYING METHODS



1. Choose "PROTERRACE PC" according to the desired colour and height. 2. Fix the external corners to the screed with nails taking care to separate them at least 1 cm from it. 3. Cut "PROTERRACE PC" to the desired length. Lay the profile and fix it with nails. Connect it with the corners using the junctions. 4. Apply the desired waterproofing system. 5. Lay the tiles. **PROFILE BENDING: 1)** Cut the anchoring flange into sections and engrave the metal close to the vertical side 2) bend the profile with the help of a template;

VARNISHED/COATED ALUMINIUM



SEMIGLOSSY COLOURS ON DEMAND

G - Grey (7038)	T - Dark brown (8019)
	G - Grey (7038)

EXTERNAL CORNERS - pack. 10 Pcs

Article	€/Pc	€/Pack.
AEPC 55AL 10	31,50	315,00

Di Willia (5010)	a. arcy (7030)	randindence grey (110 10 12)
	Section 1	
EF - Beige (1019)	C - Corten	TF - Dark brown(8019)
*		

GE - Gray (7038)

JOINTS - pack. 10 Pcs

RE - White (9010)

EMBOSSED COLOURS ON DEMAND

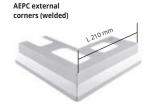
Article	€/Pc	€/Pack.
GINC 55AL 10	6,09	60,90

The code of the selected colour must be added to the article code. E.g.: AEPC 55AL... (white) AEPC 55ALB.

* Corners and joints of the on demand profiles are also on demand


HOW TO REQUEST SEASIDE TREATMENT

When placing your order please add S to the article's number Example: PC 8055ALGF (seaside) = **PC 8055ALGFS** price for seaside treatment +50% on the gross price.



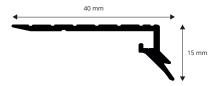


GINC joints

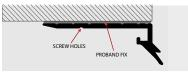


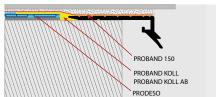
VARNISHED ALUMINIUM

PROTERRACE UNDER EDGE L is a perimetric profile in aluminium designed to be installed under the edges of tiles or marbles laid on terraces and balconies, or can be installed as a terminal of lower edges of outdoor terraces with drip function and to ensure proper water outflow. Thanks to its ease of application and availability in different colors it is a highly appreciated profile.



EXAMPLES AND INSTALLATION INSTRUCTIONS






INSTALLATION UNDER TILES OR MARBLES:

1. Choose proterrace under edge I according to the desired colour. 2. Cut proterrace under edge I to the required size and fix it with nails to the substrate taking care to leave 2 mm between two adjacent bars. **3.** Apply the desired waterproofing system. **4.** Lay the flooring. **5.** Fix the joints with proband fix.

INSTALLATION ON LOWER EDGES OF TERRACES AND BALCONIES:

1. Choose proterrace under edge I according to the desired colour. **2.** Cut proterrace under edge I to the required size and secure it with proband fix and screws to the substrate taking care to leave 2 mm between two adjacent bars 3. Fix the joints by gluing them with proband fix.



PROTERRACE UNDER EDGE L Varnished aluminium Bar length **2.7 Lm** – pack **5 pcs** – **13.50 LM**

Article	H mm	€/ml	€/Pc
O PTUEL	15	16,54	44,66



Varnished aluminium

	Article	€/pack. 2 Pcs	€/pack. 10 Pcs
\odot	GINPTUE	11,03	49,61

CAPSULES

Varnished aluminium - pack 2 Pcs

Article	€/Pc	€/pack.
CPPTUES (left)	15,44	30,88
CPPTUED (right)	15,44	30,88

END CAPS

Varnished aluminium - pack 2 Pcs

Article	€/Pc	€/pack.
TPPTUES (left)	5,51	11,02
TPPTUED (right)	5.51	11.02













2028 All rights reserved by Progress Profiles. Printed in Italy

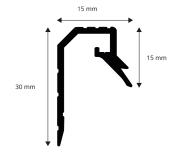
GAMMA COLORI A RICHIESTA

GOFFRATI				SEMILUCIDI			
E - Beige (1019)	C - Corten	A - Anthracite grey	TF - Dark brown	B - White	G - Grey	E - Beige	T - Dark brown (8019)

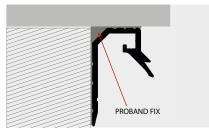
PROTERRACE UNDER EDGE C

VARNISHED ALUMINIUM

PROTERRACE UNDER EDGE C is a perimetric profile in aluminium designed to be installed under the edges of tiles or marbles laid on terraces and balconies and to ensure proper water outflow. Thanks to its ease of application and availability in different colors it is a highly appreciated profile.




EXAMPLES AND INSTALLATION INSTRUCTIONS



INSTALLATION UNDER TILES OR MARBLES:

1. Choose proterrace under edge c according to the desired colour; 2. Cut proterrace under edge c to the required size; **3.** Glue the profile to the structure with proband fix and secure it with screws, taking care to leave 2 mm between two adjacent bars; **4.** Attach the joints with proband fix.



PROTERRACE UNDER EDGE C Varnished aluminium

	Dai icrigari 2.7 Emi	puc	K 5 pcs	13.30 EW	
	Article		H mm	€/ml	€/Pc
③	PTUEC		15	16,76	45,25





IOINTS

Varnished aluminium

	Article	€/pack. 2 PCS	€/pack. TO PCS
0	GINPTUE	11,03	49,61

Varnished aluminium - pack 2 Pcs

Article	€/PC	€/pack.
TPPTUES (left)	5,51	11,02
TPPTUED (right)	5,51	11,02

STANDARD COLOURS BF - Embossed white (9010) GF - Embossed grey (7038)

Varnished aluminium - pack 2 Pcs

Article

CPPTUE...S (left)

CPPTUE...D (right)



GINPTUE...

€/pack.

30,88

30,88



CPPTUE...S CPPTUE...D






TPPTUE...S TPPTUE...D



€/Pc

15,44

GAMMA COLORI A RICHIESTA



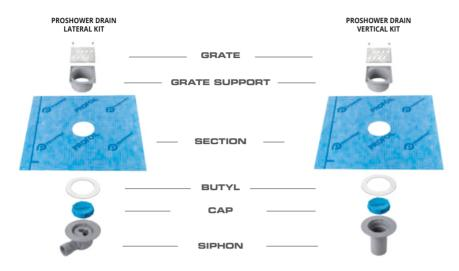


PROSHOWER LATERAL AND VERTICAL DRAIN KIT are 2 central drain systems with lateral or vertical outflow equipped with a siphon, grate support, stainless steel grate, butyl double-sided ring for the fixing of the waterproof section, waterproof section and a protection cap with template function too that allows the correct positioning of the butyl ring and the waterproof section. LATERAL AND VERTICAL DRAIN KIT ensure a correct flow of rainwater.

PROSHOWER DRAIN KIT

LATERAL AND VERTICAL DRAINS

Article	Description	Pc/Pack.	€/Pc
PSHLDK	PROSHOWER DRAIN LATERAL KIT	1	158,49
PSHVDK	PROSHOWER DRAIN VERTICAL KIT	1	133,13





PROSHOWER DRAIN LATERAL KIT PSHLDK

PROSHOWER DRAIN VERTICAL KIT PSHVDK

AREA OF USE

- **Use** Balconies, terraces, outdoor surfaces of any size, kitchens and showers
- **Don't use** In environments subject to heavy traffic and where washing with acidic and strong alkaline substances is foreseen.

WARNINGS

After the drain installation, apply the protective cap. Before applying the butyl double-sided adhesive ring on the flange of the drain, thoroughly clean the flange of any dirt residue that may compromise its adhesion. Apply the butyl double-sided adhesive ring and the waterproofing section during the application of the waterproofing system.

PROSHOWER DRAIN CENTRAL PRO is a 10x10 cm stainless steel AISI 316L / 1.4404 – V4A drain for the realisation of floor-level shower. This low thickness drain is equipped with a grid that can also be tiled for floor-level drains. PROSHOWER DRAIN CENTRAL PRO has excellent chemical resistance and is equipped with a 360° adjustable siphon.

PROSHOWER DRAIN CENTRAL PRO


LATERAL DRAIN

PROSHOWER DRAIN CENTRAL PRO - GRATE + POLYSTYRENE CHANNEL PROTECTION + PROFOIL SECTION + DUCT BODY + SIPHON

	Article	Description	Pc/Pack.	€/Pc
\odot	PSHWCP	PROSHOWER DRAIN CENTRAL PRO	1	176,40

AREA OF USE

- Use PROSHOWER BASE L PRO it can be used in any indoor and outdoor environment.
- Don't use In environments where very aggressive substances are used and a high concentrated load is expected.



PRODRIP is a perimeter drain in ASA (Modified ABS) equipped with wall-floor junction. The junction is covered with non-woven polypropylene to ensure sealing with the used waterproofing system.

PRODRIP

PERIMETRAL DRAIN

PERIMETER DRAIN

pack. per pallet = **192**

Article	Pcs/Pack.	€/Pc	€/Pack.	
PDRP	4	24,82	99,28	

AREA OF USE

- Use To realise perimeter drains on balconies, terraces and outside horizontal surfaces of any size.
- Don't use With bituminous waterproofing and as vertical drain.

WARNINGS

Do not heat with direct flames and do not use adhesive with solvents.

Consult the data sheet prior to application in the case of special applications, we recommend that you consult the technical department.

